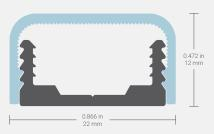
LUXSLEEVE PROFILE

PVC Series



Cross-section dimensions:









Looking for mood light without breaking the bank? This PVC extrusion sleeve allows for better light diffusion while being the most economical option for our LuxLine series. Available in 4', you can easily cut it to design ambient light in so many ways. Making dark spaces more inviting has never been so easy.

FEATURES

- Simple and lightweight extrusion made of durable PVC material
- Economical and long lasting
- Two lens options available: Prime or Clear
- Fine grooves on the inner surface of the lens provide even and effective light distribution
- Wide variety of color temperatures available (2400 4000K)
- Perfect solution for accent lighting
- Grooves on the extrusion surface provide perfect grip for our LuxLine 120V LED tape
- Easy to cut and install, no mounting brackets required
- Available in straight sections of 4' (1.2m)

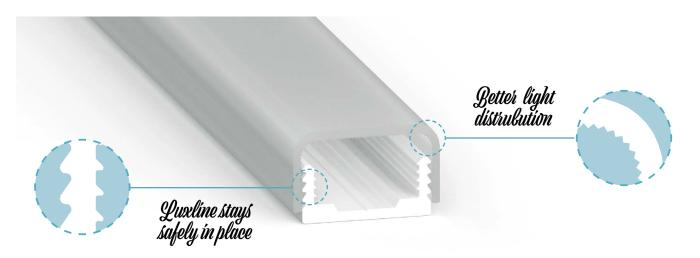
LED ENGINE COMPATIBILITY


Compatible with LuxLine 120V LED engines.

LINEAR WEIGHT

0.1 lbs/ft, 0.16 kg/m (with lens)









LUXSLEEVE Profile ordering sheet



